

sued

D. . . . . . . . . . . .



General Notes:

1. These Contract Documents are the property of Architect. The Architect bears no responsibility for interpretations of these documents by the Contract Upon written application the Architect will prowritten/graphic clarification or supplementary informa regarding the intent of the Contract Documents. Architect will review Shop Drawings submitted by Contractor for design conformance only.

Drawings are not to be scaled for construct Contractor to verify all existing conditions and dimens required to perform the Work and report any discrepan with the Contract Documents to the Architect be commencing work.

3. Positions of exposed or finished mechanical or elect devices, fittings, and fixtures are indicated on Architectural drawings. The locations shown on Architectural drawings govern over the Mechanical Electrical drawings. Those items not clearly located will located as directed by the Architect.

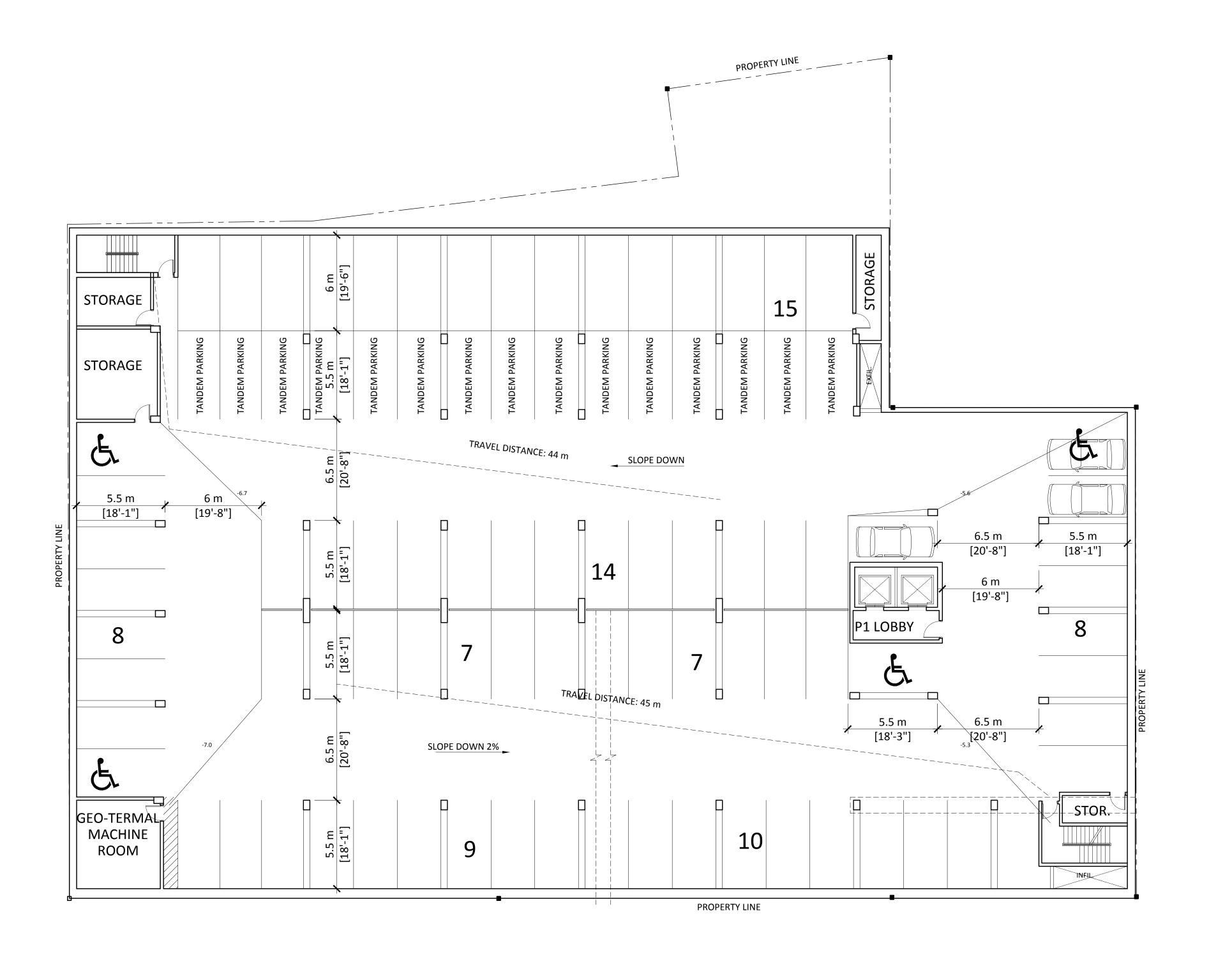


GEORGETOWN MIXED-USE DEVELOPMENT

71 MAIN ST SOUTH, GEORGETOWN ON

PARKING LEVEL 2

Project No.: 1509
Scale: 1:150
Date: OCT 27, 2015
Drawn by:



ed

Descriptio



General Notes:

1. These Contract Documents are the property of Architect. The Architect bears no responsibility for interpretations of these documents by the Contract Upon written application the Architect will prowritten/graphic clarification or supplementary informat regarding the intent of the Contract Documents. Architect will review Shop Drawings submitted by Contractor for design conformance only.

Drawings are not to be scaled for construct Contractor to verify all existing conditions and dimens required to perform the Work and report any discrepan with the Contract Documents to the Architect be commencing work.

3. Positions of exposed or finished mechanical or elect devices, fittings, and fixtures are indicated on Architectural drawings. The locations shown on Architectural drawings govern over the Mechanical Electrical drawings. Those items not clearly located will located as directed by the Architect.

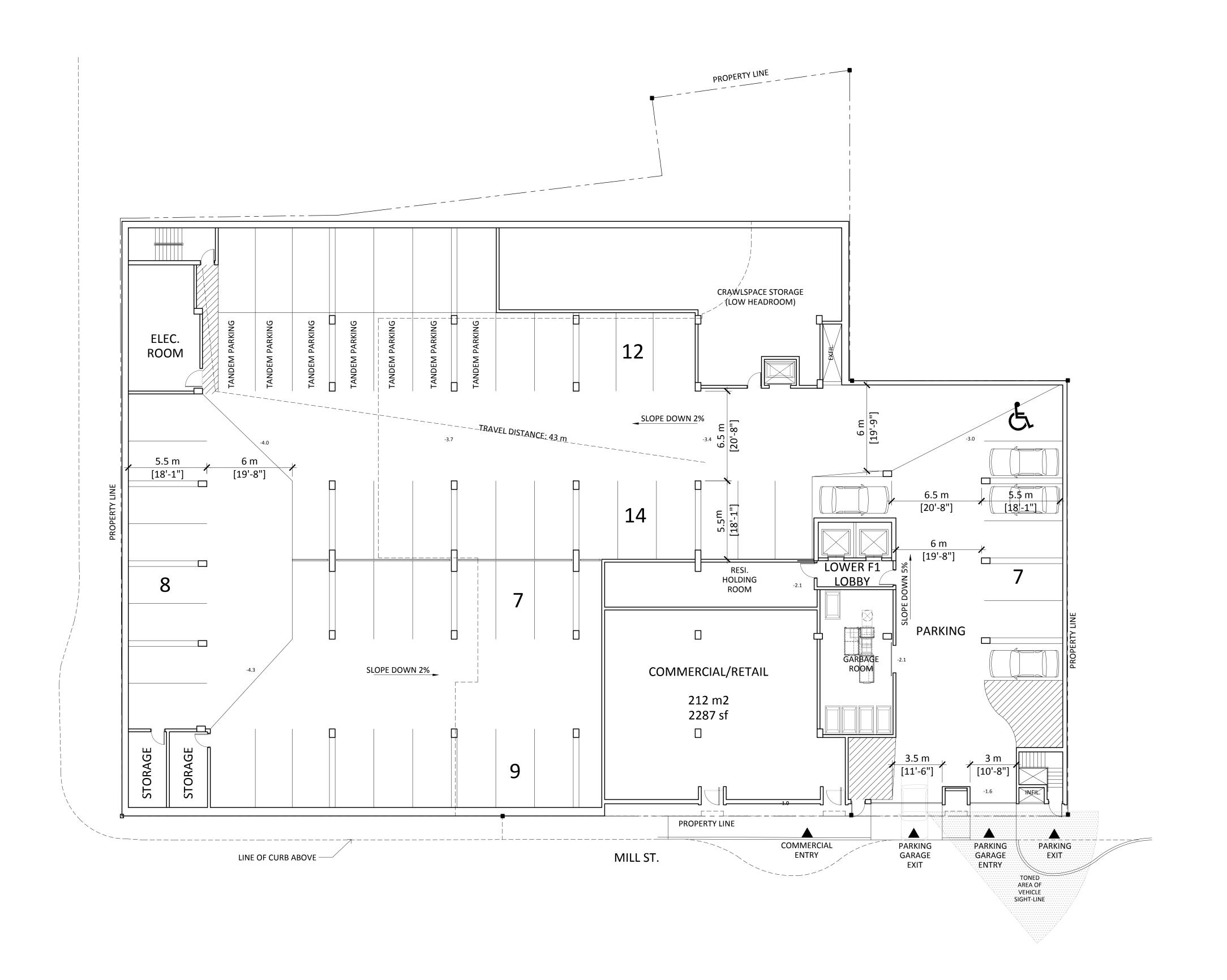


GEORGETOWN MIXED-USE DEVELOPMENT

71 MAIN ST SOUTH, GEORGETOWN ON

PARKING LEVEL 1

Project No.: 1509
Scale: 1:150
Date: OCT 27, 2015
Drawn by:



ed

D. . . . . . . . . . . . . . .



General Notes:

1. These Contract Documents are the property of Architect. The Architect bears no responsibility for interpretations of these documents by the Contract Upon written application the Architect will prowritten/graphic clarification or supplementary informa regarding the intent of the Contract Documents. Architect will review Shop Drawings submitted by Contractor for design conformance only.

Drawings are not to be scaled for construct Contractor to verify all existing conditions and dimens required to perform the Work and report any discrepan with the Contract Documents to the Architect be commencing work.

3. Positions of exposed or finished mechanical or elect devices, fittings, and fixtures are indicated on Architectural drawings. The locations shown on Architectural drawings govern over the Mechanical Electrical drawings. Those items not clearly located will located as directed by the Architect.

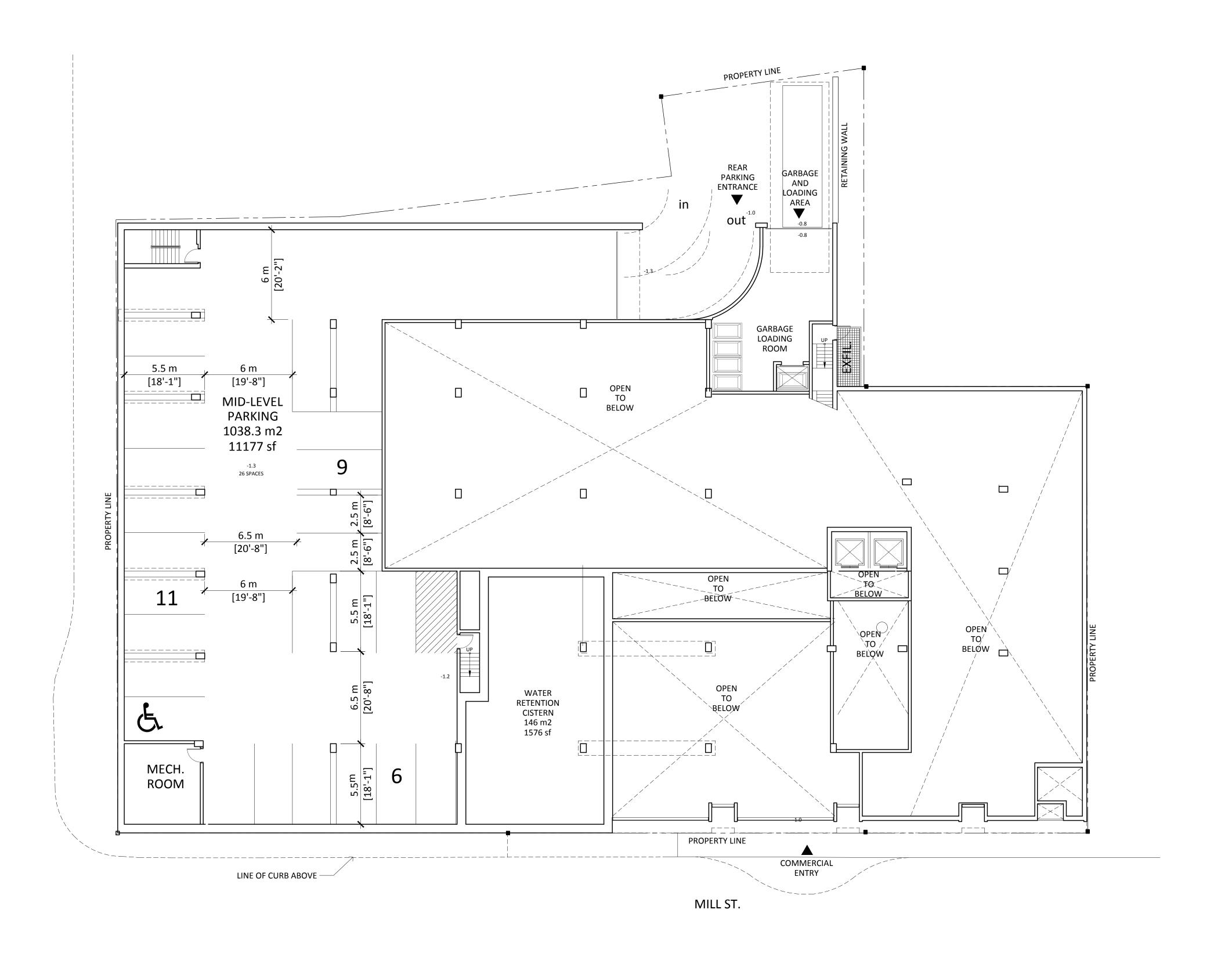


GEORGETOWN MIXED-USE DEVELOPMENT

71 MAIN ST SOUTH, GEORGETOWN ON

LOWER GROUND LEVEL

Project No.: 1509
Scale: 1:150
Date: OCT 27, 2015
Drawn by:



ued

Descriptio

General Notes:

1. These Contract Documents are the property of Architect. The Architect bears no responsibility for interpretations of these documents by the Contract Upon written application the Architect will prowritten/graphic clarification or supplementary informat regarding the intent of the Contract Documents. Architect will review Shop Drawings submitted by Contractor for design conformance only.

Drawings are not to be scaled for construct Contractor to verify all existing conditions and dimens required to perform the Work and report any discrepan with the Contract Documents to the Architect be commencing work.

3. Positions of exposed or finished mechanical or elect devices, fittings, and fixtures are indicated on Architectural drawings. The locations shown on Architectural drawings govern over the Mechanical Electrical drawings. Those items not clearly located will located as directed by the Architect.



GEORGETOWN MIXED-USE DEVELOPMENT

71 MAIN ST SOUTH, GEORGETOWN ON

PARKING MID-LEVEL

Project No.: 1509
Scale: 1:150
Date: OCT 27, 2015
Drawn by: